

# NOVEMBER 2024

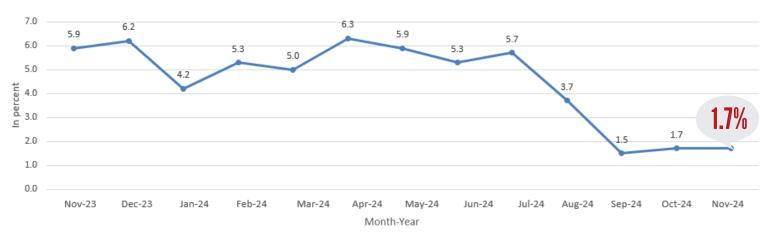


Date of Release: 06 December 2024

Reference No: IG-BARMM-24-27

# **Headline Inflation Rates**

Year-on-Year, November 2023 - November 2024, in percent (2018=100)



# **Inflation Rates by Commodity Group**

November 2024 (2018=100)

#### FOOD AND NON-ALCOHOLIC BEVERAGES

# FURNISHING. HOUSEHOLD EQUIPMENT.

**HEALTH** 

**TRANSPORT** 











**RECREATION, SPORTS AND CULTURE** 

**EDUCATION SERVICES** 

# **GOODS AND SERVICES**

PERSONAL CARE. MISCELLANEOUS





#### **ALCOHOLIC BEVERAGES AND TOBACCO**

from 0.9% in

October 2024







from 2.2% in





from 5.0% in

October 2024

RESTAURANT AND ACCOMMODATION

**SERVICES** 

### **Technical Notes**

## **Consumer Price Index**

is an indicator of the change in the average retail prices of a fixed basket of goods and services commonly purchased by households relative to a base year.

#### **Inflation Rate**

is the rate of change of the CPI expressed in percent. Inflation is interpreted in terms of declining purchasing power of money.

## **Headline Inflation**

refers to the rate of change in the CPI, a measure of the average of a standard "basket" of goods and services consumed by a typical family.

## **Year-on-Year Inflation**

refers to the comparison of change of one month to the same month of the previous year.

Source: Survey of Retail Prices of Commodities for the Generation of CPI, Philippine Statistics Authority

#### **CLOTHING AND FOOTWEAR**







from -2.7% in

October 2024





from 6.1% in October 2024



#### HOUSING. WATER. ELECTRICITY, GAS. **AND OTHER FUELS**

## INFORMATION AND COMMUNICATION





from **0.0%** in October 2024



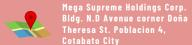


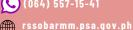
from 0.4% in October 2024





**FINANCIAL SERVICES** 











# (064) 557-15-41